



It's free. It's fantastic. It's for you.

thefhguide.com



## The Family History Guide is ...

- Free—no ads, no fees.
- In the Portal at all 5,000 FamilySearch centers.
- Visited by users in over 150 countries.
- Your go-to site for family history learning, activities, and research.

The Family History Guide Association is an educational partner with the National Genealogical Society.



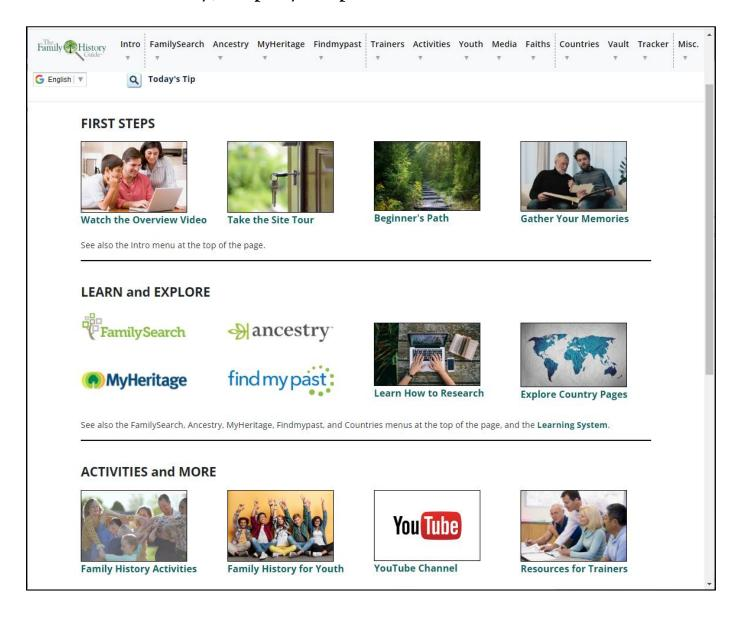
## Home Page ~ thefhguide.com

- 1. Here is the website address.
- 2. Click the logo to return to the Home Page from anywhere in the website.
- 3. Use drop-down menus to navigate each section.
- 4. Translate the website into over 130 languages.
- 5. Search The Family History Guide for any topic.
- 6. Get a useful family history tip each day.
- 7. Use the Beginners pages for a reduced set of Goals and beginner help.
- 8. Use the tiles to quickly access key features on the site.
- 9. These videos introduce the what, why, and how of The Family History Guide.
- 10. Mission Statement: We make your family history journey easier, more efficient, and more enjoyable.
- 11. Browse the slides to see interesting features in The Family History Guide.

## Get Started

https://www.thefhguide.com/get-started.html

Find what speaks to you and learn how to pursue it ... with easy, step-by-step instructions and videos.



...plus Activities, Research, Social Media, FamilySearch Partners, DNA, and more!

# The Family History Guide is built on a powerful yet flexible **Learning System**:



- 1. Find a **Project** (FamilySearch, Ancestry, MyHeritage, or Findmypast).
- 2. Determine a Goal.
- 3. Select a Choice.
- 4. Follow the **Steps**.

Also enjoy great articles, videos, and databases, right where and when you need them!

## FamilySearch, Project 1

#### Goals:



1: Navigate 2: View Details 3: Children, Spouses 4: Find, Recents 5: Alternate Views 6: Change Info 7: Add Ancestors 8: Add Sources 9: Record Hints, Attach Sources 10: Notes 11: Merging 12: Charts and Forms 13:

Account 14: Solutions Gallery

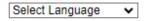


Show Me, Goal 1









## Here are the Steps for Goal 1: Navigate, Choice A:



A Sign in to FamilySearch and move around the Family Tree screen.

#### Summary

Note: If you do not have a free FamilySearch Account, click Create Account (upper right) and follow the instructions. For more help with your FamilySearch account, refer to Goal 13: Account.

- 1. Go to www.familysearch.org and near the upper-right corner of the window, click Sign In. (If Sign In is not visible, enlarge your browser window.)
- 2. Type your username and password, and click Sign In. If you have forgotten your username or password, click the link for username or password for help. For help with recovering an account or password, read this article.
  - ☆ FS—Retrieve a Forgotten Name or Retrieve a Password | PT

Your FamilySearch Home page appears, showing personalized information about your family tree and helpful tools. To learn more about using your Home page, see Choice G below.

- 3. To display your family tree, in the top menu click **Family Tree** and select **Tree**. You will see "couple's boxes" (husbands and wives) with your ancestors' information. The Landscape view is the default.
- 4. Click and drag the mouse pointer anywhere on the Family Tree screen to move your family tree around.

Note: If your family tree is empty or nearly empty, skip ahead to Choice F to begin filling it out.



#### Exercises

## With The Family History Guide you can

## Learn FamilySearch

Projects | 1: Family Tree, 2: Memories,

3: Descendants, 4: Discover, 5: Indexing,

6: Help, 7: Tech, 8: DNA



## Learn Ancestry

Projects | 1: Get Started, 2: Family Tree,

3: Docs / Photos 4: Research, 5: Help,

6: Technology, 7: DNA



## Learn MyHeritage

Projects | 1: Get Started, 2: Family Tree,

3: Docs / Photos 4: Research, 5: Help,

6: Technology, 7: DNA



## Learn Findmypast

Projects | 1: Get Started, 2: Family Tree,

3: Docs / Photos 4: Research, 5: Help,

6: Technology, 7: DNA



## Explore a World of Research



## Country/Region/Ethnic Pages:

United States, Africa Misc., Asia Misc., Australia, Austria, Belarus, Belgium, Brazil, Canada, Caribbean, Central America, Chile, China, Colombia, Costa Rica, Croatia, Czech Republic, Denmark, Dominican Republic, Eastern Europe, Ecuador, El Salvador, England, Europe Misc., Estonia, Fiji, Finland, France, Germany, Greece, Guatemala, Hungary, Iceland, India, Indonesia, Ireland, Italy, Jamaica, Japan, Latvia, Lithuania, Mexico, Moldova, Netherlands, New Zealand, Norway, Pacific, Panama, Peru, Philippines, Poland, Portugal, Romania, Russia, Samoa, Scotland, Serbia, Slovakia, Slovenia, South Africa, South America, South Korea, Spain, Sweden, Switzerland, Tonga, United Kingdom, Ukraine, Uruguay, Venezuela, Wales

U.S. States, Canadian Provinces, England Counties, Australia States

African American, Asian, Basque. Hispanic, Jewish, Native American

## Enjoy Family History Activities



### **Families**

1: Anytime, 2: Plan-Ahead, 3: Make Family History, 4: Document the Past, 5: Social Media, 6: Service, 7: Research, 8: CoJC



#### **Individuals**

Same categories as above; designed for younger or older single adults.



#### Youth

Same categories as above; designed for youth ages 12-18.



#### Children

1: About Family History, 2: My Family Tree, 3: Group Fun & Games, 4: My Memories, 5: Stories, 6: Service, 7: For Latter-day Saints

# Family History Pages for Youth



Find Ancestor Photos & Stories



**Enjoy Family History Activities** 



**Explore Your Family Tree** 



**Discover Places and Cultures** 



Give the Gift of Indexing



Use Family History Apps

## The Family History Guide on Social Media




**Blog** http://www.thefhguide.com/blog Keep up-to-date with The Family History Guide and the world of family history, with new articles every week.



#### YouTube

https://www.youtube.com/@thefamilyhistoryguide Check out our YouTube channel, with Activities videos, the Show Me series for learning family history skills, and more.



Facebook The Family History Guide/
Follow our Facebook page for updates to The
Family History Guide, and tips from our users and
trainers.



**Instagram** https://www.instagram.com/thefhguide/ Check us out on Instagram for cool photos, quotes, and more.



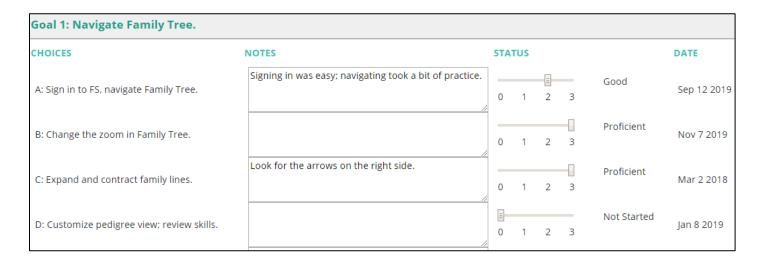
#### **Pinterest**

https://www.pinterest.com/thefamilyhistoryguide/ Check us out on Instagram for cool photos, quotes, and more.

## Track Your Learning Progress

#### Online Tracker

Create an online account, log in, and record your progress online. Choose a Project, and then use the Status slider bars to set your learning levels for Choices.



#### **Resource Stars**

Mark articles you've read & videos you've watched, and list them in a report.

